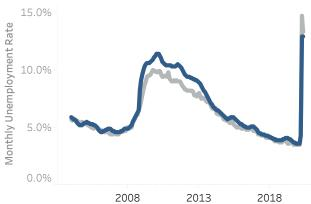
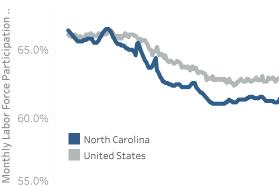
North Carolina's Economic Quarterly

July 2020

Unemployment Rate





Labor Force Participation



Source: NC Department of Commerce, LEAD LAUS

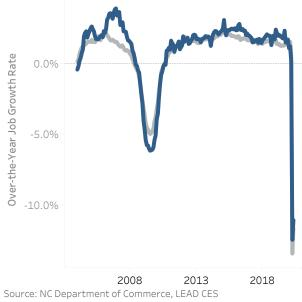
May Unemployment Rate

	2019	2020
North Carolina	4.0%	12.9%
United States	3.6%	13.3%

NC's May Labor Force

20	NC Change in Employed	118,154	% Change in Employed	2.9%
9%	NC Change in Unemployed	16,021	% Change in Unemployed	2.6%
3%	NC Labor Force Participation Rate	57.9%	Change in LFPR	1.6

Job Growth Rate



May's Employment & Growth Rates

in NC's Largest Industries	2019 2020		
Health care and social assistance	-7.6%		
Retail trade	-9.1%		
Accommodation and food services	-38.7%		
Administrative and waste services	-12.9%		
Professional and technical services	-1.4%		
Durable Goods Manufacturing	-10.3%		
Construction	-5.5%		
Nondurable goods	-9.8%		
State government	-6.3%		
Finance and insurance	3.9%		
Wholesale Trade	-2.8%		
Transportation and warehousing	-5.0%		
	ОК 200К 400К 600К		
Employment Source: NC Department of Commerce, LEAD QCEW			

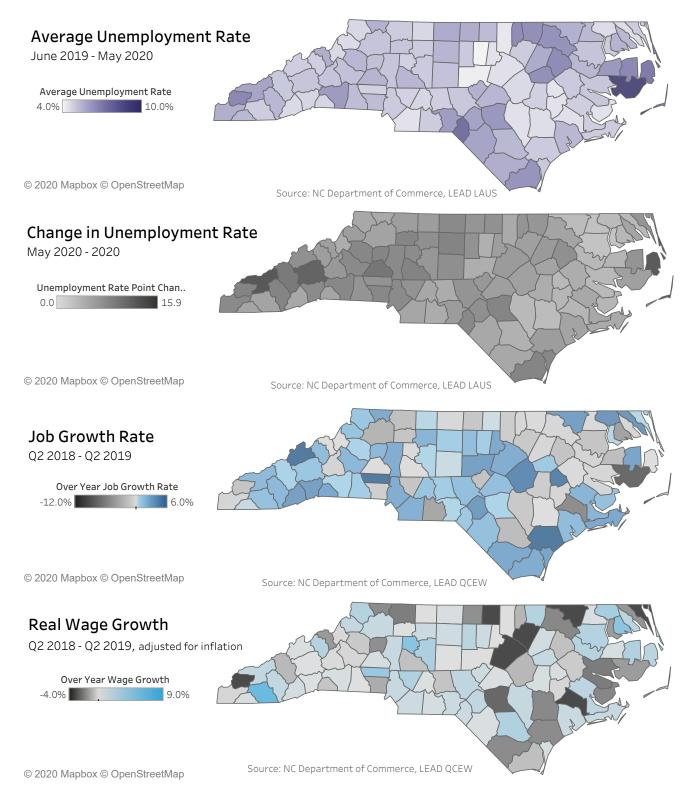
May's Job Growth Over the Year

	-		Г
			-
LAB	DR &	ECO S DIV	NOMIC

North Carolina	-11.1%
United States	-11.7%

	OK	200K	400K	600K	
Employment Source: NC Department of Commerce, LEAD QCEW					
	May '20 Average Private Weekly Wage		Change f ation Adj		
rth Carolina ted States	\$921.29 \$1,025.20		+6.4% + 7.5%		

Source: NC Department of Commerce, LEAD CES





North Carolina's unemployment rate was 12.9% in May, remaining unchanged from April's revised figure. Our state added 67,100 jobs and saw a rapid increase in labor force participation over the month, but despite these notable gains, the labor market has a long way to go before making up the ground lost in March and April. Business contacts surveyed by the Richmond Fed expect conditions in the Carolinas to continue improving over the next six months.